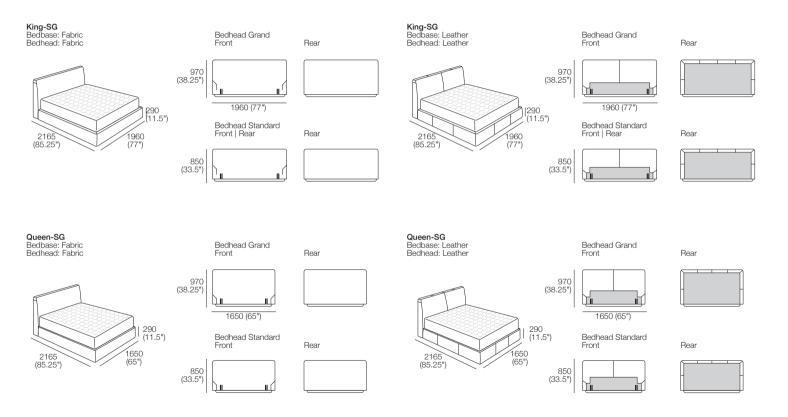
kingliving.com

Promenade Soft Storage Bed

ΚΙ

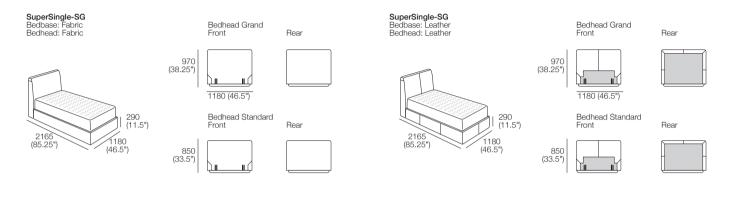
ſ

Promenade Soft Storage Bed



Effective January 2022. Mattress sold separately. Bed and Mattress sizes compatible in country or region as indicated. Some upholstery includes tricot (indicated by grey on Bedheads). Leather detail indicated. As King Living has a policy of continuous improvement, changes to products and specifications may be made without prior notice. Images and drawings are representative of design only. Accessories not included.

Promenade Soft Storage Bed



Accessing Storage | Bed-making

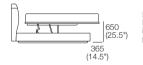


Storage

Bedbase encloses a generous storage compartment.



Storage Access Engineered Steel Frame opens easily to access storage.



Bed-making

Engineered Šteel Frame lifts further into the bed-making position and extends past the Bedbase.

Effective January 2022. Mattress sold separately. Bed and Mattress sizes compatible in country or region as indicated. Some upholstery includes tricot (indicated by grey on Bedheads). Leather detail indicated. As King Living has a policy of continuous improvement, changes to products and specifications may be made without prior notice. Images and drawings are representative of design only. Accessories not included.

Promenade Soft Storage Bed



Mattress Weight Limits:

If you're using an existing mattress (or a mattress from another manufacturer/supplier) with your King Living Storage Bed, please adhere to the following mattress weight capacities:

Mattress Recommended Gas Strut (N)		SleepPlus Mattress Recommended Gas Strut (N)									
Weight Ranage	Gas Strut (N)	SleepPlus Mattress Guide	3000	6000	8000	9008	SleepPlus Mattress Guide	3000	6000	8000	9008
90-99kg (197-218lb)	2000 N	Australia New Zealand North America					North America United States				
80-89kg (175-196lb)	1800 N	King-AU SuperKing-NZ	1000 N	1200 N	1400 N	1800 N	King-US	1000 N	1400 N	1400 N	2000 N
70-79kg (153-174lb)	1600 N	King-NZ	•	1200 N	1200 N	1800 N	Asia Singapore				
60-69kg (131-152lb)	1400 N	Queen-AU-NZ-NA	800 N	1000 N	1400 N	1600 N	King-SG	1000 N	1200 N	1200 N	1600 N
50-59kg (109-130lb)	1200 N	Double-AU-NZ-NA	800 N	800 N	•	•	Queen-SG	800 N	1000 N	1200 N	1400 N
40-49kg (86-108lb)	1000 N	KingSingle-AU-NZ-NA	800 N	800 N	٠	•	SuperSingle-SG	800 N	800 N	800 N	1000 N
30-39kg (66-85lb)	800 N	Country or Region: Australia (AU) New Zealand (NZ) North America (NA) United States (US) Asia & Singapore (SG)									

Effective January 2022. Mattress sold separately. Bed and Mattress sizes compatible in country or region as indicated. Some upholstery includes tricot (indicated by grey on Bedheads). Leather detail indicated. As King Living has a policy of continuous improvement, changes to products and specifications may be made without prior notice. Images and drawings are representative of design only. Accessories not included.