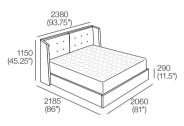
Symphony Storage Bed kingliving.com

ΚΙ

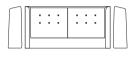
Symphony Storage Bed

King-SG

Bedbase: Timber Veneer Headboard/Bedhead: Fabric Mattress Area: 1935 (76.25") x 2030 (80")



Headboard/Bedhead: Front | Rear

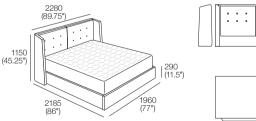


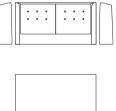


Queen-SG

Bedbase: Timber Veneer Headboard/Bedhead: Fabric Mattress Area: 1835 (72.25") x 2030 (80")

Headboard/Bedhead: Front | Rear





King-SG

Queen-SG

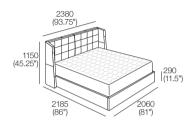
Mattress Area:

Bedbase: Timber Veneer

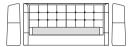
1835 (72.25") x 2030 (80")

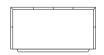
Headboard/Bedhead: Leather

Bedbase: Timber Veneer Headboard/Bedhead: Leather Mattress Area: 1935 (76.25") x 2030 (80")

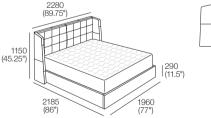


Headboard/Bedhead: Front | Rear





Headboard/Bedhead: Front | Rear







Effective February 2024. Mattress sold separately. SleepPlus Mattresses fit to size on all King Living Beds. Bed and Mattress sizes comparable in country or region as indicated: Australia (AU) | Anata (CA) | Asia (SG) | New Zealand (NZ). Mattress Area dimensions provided for compatibility check. Storage Beds: Mattress Weight Range and Gas Strut Recommendation by country or region as indicated. Leather detail indicated. Use holds by objective options may include tricot. King Living has a policy of continuous improvement, changes to products and specifications may be made without prior notice. Images and drawings are representative of design only. Accessories not included.

Symphony Storage Bed

KingrSingle-AU ~KingSingle-US-CA-NZ KingrSingle-AU ~KingSingle-US-CA-NZ Bedbase: Timber Veneer Headboard/Bedhead: Bedbase[•] Timber Veneer Headboard/Bedhead: Headboard/Bedhead: Fabric Front | Rear Headboard/Bedhead: Leather Front | Rear Mattress Area: Mattress Area: 1055 (41.5") x 2030 (80") 1055 (41.5") x 2030 (80") 1500 . . . (59") (59" 1150 1150 (45.25" (45.25") 290 290 (11.5") (11.5") 1180 (91") 1180 (91") (46.5") (46.5") Accessing Storage | Bed-making Storage Storage Access Bed-making Bedbase encloses a generous Engineered Steel Frame opens Engineered Steel Frame lifts further 650 into the bed-making position and extends storage compartment. easily to access storage. (25.5") past the Bedbase. 365 (14.5")

Mattress Compatibility | Weight Limit | Gas Strut (N):

If using a mattress from another manufacturer/supplier with your King Living Storage Bed, please check mattress dimensions for compatibility and adhere to the following mattress weight capacities:

Mattress Weight Recommended Gas Strut (N)		SleepPlus Mattress Recommended Gas Strut (N)									
Weight Range	Gas Strut (N)	SleepPlus Mattress Range	3000	6000	8000	9008	SleepPlus Mattress Range	3000	6000	8000	9008
90-99kg (197-218lb)	2000 N	Australia New Zealand North America					North America				
80-89kg (175-196lb)	1800 N	King-AU ~SuperKing-NZ	1000 N	1200 N	1400 N	1800 N	King-US	1000 N	1400 N	1400 N	2000 N
70-79kg (153-174lb)	1600 N	King-NZ	•	1200 N	1200 N	1800 N	Asia				
60-69kg (131-152lb)	1400 N	Queen-AU ~Queen-US-CA-NZ	800 N	1000 N	1400 N	1600 N	King-SG	1000 N	1200 N	1200 N	1600 N
50-59kg (109-130lb)	1200 N	Double-AU ~Double-US-CA-NZ	800 N	800 N	•	•	Queen-SG	800 N	1000 N	1200 N	1400 N
40-49kg (86-108lb)	1000 N	KingSingle-AU~KingSingle-US-CA-NZ	800 N	800 N	•	•	SuperSingle-SG	800 N	800 N	800 N	1000 N
30-39kg (66-85lb)	800 N	Country Region: Australia (AU) America (US) Canada (CA) Asia (SG) New Zealand (NZ)									

Effective February 2024. Mattress sold separately. SleepPlus Mattresses fit to size on all King Living Beds. Bed and Mattress sizes comparable in country or region as indicated: Australia (AU) | America (US) | Canada (CA) | Asia (SG) | New Zealand (NZ). Mattress Area dimensions provided for compatibility check. Storage Beds: Mattress Weight Range and Gas Strut Recommendation by country or region as indicated. Leather detail indicated. Upholstery options may include tricot. King Living has a policy of continuous improvement, changes to products and specifications may be made without prior notice. Images and drawings are representative of design only. Accessories not included.