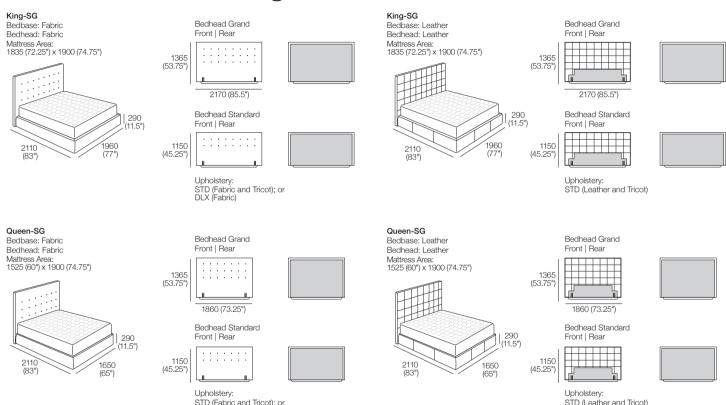


Serenade Soft Storage Bed

DLX (Fabric)

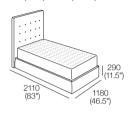


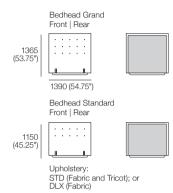
Effective July 2023. Mattress sold separately. SleepPlus Mattresses fit to size on all King Living Beds. Bed & Mattress sizes comparable in country or region as indicated: Australia (AU) | New Zealand (NZ) | North America (NA / US) | Asia (SG). Mattress Area dimensions provided for competibility check. Storage Beds: Mattress Weight Range & Gas Strut Recommendation by country or region as indicated. Leather detail indicated. Uplnoistery options may include tricot. Deluxe upholstery option available for fabric only. King Living has a policy of continuous improvement, changes to products and specifications may be made without prior notice. Images and representative of design only. Accessories not included.

Serenade Soft Storage Bed

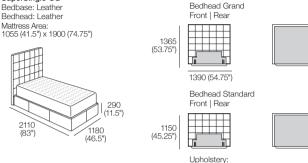
SuperSingle-SG

Bedbase: Fabric Bedhead: Fabric Mattress Area: 1055 (41.5") x 1900 (74.75")





SuperSingle-SG Bedbase: Leather Bedhead: Leather Mattress Area:



Accessing Storage | Bed-making



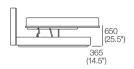
Storage

Bedbase encloses a generous storage compartment.



Storage Access

Engineered Steel Frame opens easily to access storage.



Bed-making

STD (Leather and Tricot)

Engineered Steel Frame lifts further into the bed-making position and extends past the Bedbase.

Effective July 2023. Mattress sold separately. SleepPlus Mattresses fit to size on all King Living Beds. Bed & Mattress sizes comparable in country or region as indicated: Australia (AU) | New Zealand (NZ) | North America (NA / US) | Asia (SG). Mattress Area dimensions provided for compatibility check. Storage Beds: Mattress Weight Range & Gas Strut Recommendation by country or region as indicated. Leather detail indicated, Upholstery options may include tricot. Deluxe upholstery option available for fabric only. King Living has a policy of continuous improvement, changes to products and specifications may be made without prior notice. Images and drawings are representative of design only. Accessories not included.

Serenade Soft Storage Bed



Mattress Weight Limits:

If you're using an existing mattress (or a mattress from another manufacturer/supplier) with your King Living Storage Bed, please adhere to the following mattress weight capacities:

Mattress Recommended Gas Strut (N)		SleepPlus Mattress Recommended Gas Strut (N)									
Weight Rana	ge Gas Strut (N)	SleepPlus Mattress Guide	3000	6000	8000	9008	SleepPlus Mattress Guide	3000	6000	8000	9008
90-99kg (197-218	lb) 2000 N	Australia New Zealand North America					North America				
80-89kg (175-196	lb) 1800 N	King-AU SuperKing-NZ	1000 N	1200 N	1400 N	1800 N	King-US	1000 N	1400 N	1400 N	2000 N
70-79kg (153-174	lb) 1600 N	King-NZ	•	1200 N	1200 N	1800 N	Asia Singapore				
60-69kg (131-152	lb) 1400 N	Queen-AU-NZ-NA	800 N	1000 N	1400 N	1600 N	King-SG	1000 N	1200 N	1200 N	1600 N
50-59kg (109-130	b) 1200 N	Double-AU-NZ-NA	800 N	800 N	•	•	Queen-SG	800 N	1000 N	1200 N	1400 N
40-49kg (86-108	b) 1000 N	KingSingle-AU-NZ-NA	800 N	800 N	•	•	SuperSingle-SG	800 N	800 N	800 N	1000 N
30-39kg (66-85	b) 800 N	Country or Region: Australia (AU) New Zealand (NZ) North America (NA) United States (US) Asia & Singapore (SG)									

Effective July 2023. Mattress sold separately. SleepPlus Mattresses fit to size on all King Living Beds. Bed & Mattress sizes comparable in country or region as indicated: Australia (AU) | New Zealand (NZ) | North America (NA / US) | Asia (SG). Mattress Area dimensions provided for compatibility check. Storage Beds: Mattress Weight Range & Gas Stuft Recommendation by country or region as indicated. Leather detail indicated. Upholstery options may include trioot. Deluve upholstery option available for fabric only. King Living has a policy of continuous improvement, changes to products and specifications may be made without prior notice. Images and drawnings are representative of design only included.